

## **Local Results Analysis**

A summary of the local results of the national Neighbourhood Alert annual member survey October 2023

# GLOUCESTERSHIRE

**19,224** (1,05 million) Recipients

Emails sent to registered members in the Gloucestershire area (2,312 interacted) **2,209** (108,690) Respondents

Answered at least one question (all questions non compulsory)

(Note: All figures shown in brackets represent the equivalent national figure).







Percentage that agreed (or strongly agreed) that messages in the last year were...

Useful



Relevant

matters to me



(49%)

concerns, issues and opinions

5%

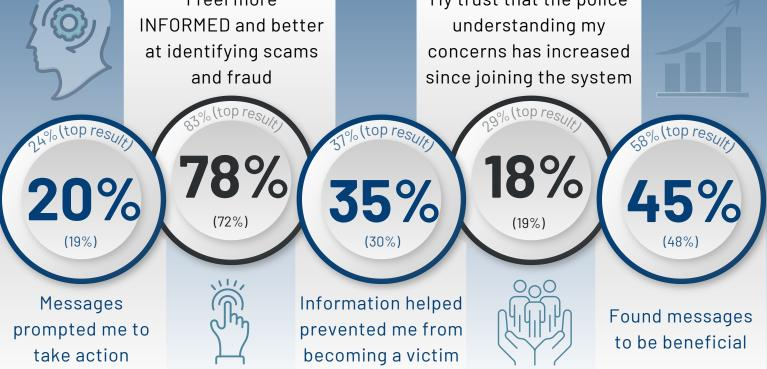
Response rate



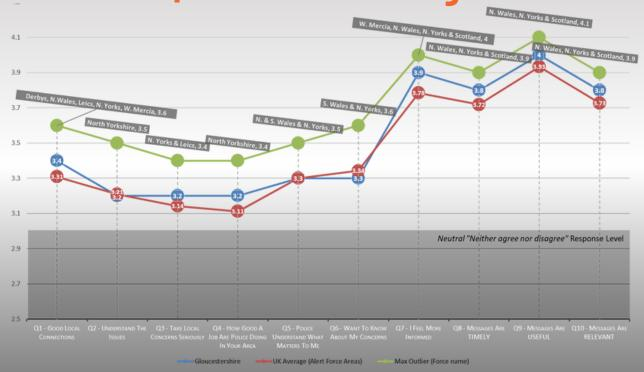


(42%)





### **Likert Scale Question Rankings**



### **Not Social Media**

Comparison with social media reach and trust

Facebook is the next most trusted channel

25% (31%)

#### Percentage of members in your area that do NOT follow Gloucestershire police on social media

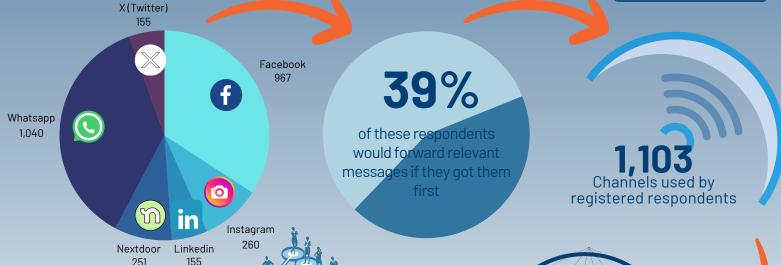
(inc. Facebook, Instagram, Nextdoor, X or WhatsApp)

**1a 77%**(63%)



## A Social Media Springboard







Potential force-wide social media groups & accounts (if all members did the same)

5,966



### **Appetite for local, relevant information**



#### Top key information members want to see on Local Pages:

Summary of What police what people Local NPT in my area are messages members have been saying are and contact the main sent to my information concerns in area the area 53% (57%)

969 respondents in your area said a local area page would be useful to them