

ocal Results Analysis

A summary of the local results of the national Neighbourhood Alert annual member survey October 2023



15,502 (1,05 million)

Recipients

area (2,350 interacted)


2,284(108,690) Respondents

47% Response rate

(Note: All figures shown in brackets represent the equivalent national figure)

Reach

Registered members, database size, message sharing and total potential reach in Kent



Contactable registered members across all partners (Oct 2023)



+7,849

Data base growth in the last year



Every message shared (on average) with

9.6 people



Potential force-wide audience reach

people

I feel that my local police...

Have good local connections





Are doing good job

Understand community issues



(40%)

Understand what matters to me Take local concerns seriously



Want to know about my concerns, issues and opinions



Feedback

Percentage that agreed (or strongly agreed) that messages in the last year were...



Useful



Relevant



Timely

Message quantity

85.8% About right



9.7 % Too few

4.5% Too many

Impact

Evaluating the effect of the messages received over the last 12 months



I feel more INFORMED and better at identifying scams and fraud

My trust that the police understanding my concerns has increased since joining the system



(19%)

6% (72%)

(30%)

(19%)

(48%)

Messages prompted me to take action

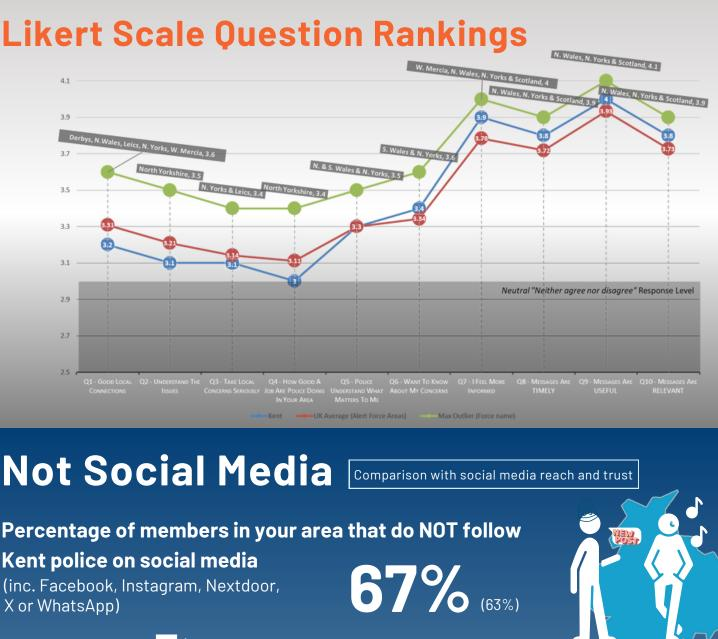


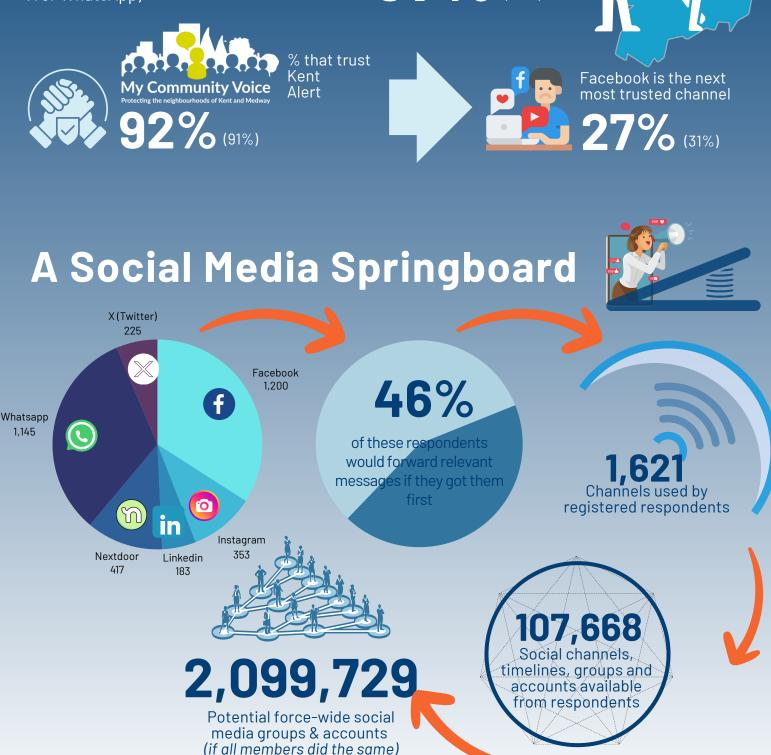
Information helped prevented me from

becoming a victim



Found messages to be beneficial





Appetite for local, relevant information



Top key information members want to see on Local Pages:

Local NPT members and contact information What police messages have been sent to my area

Summary of what people in my area are saying are the main concerns in the area



1185 respondents in your area said a local area page would be useful to them